# **Easy To Assemble Stainless Steel Metal Square Tube Connector Joints Connector Fittings**





#### **Desciption**


- --Made of stainless steel 304/316
- --Finish: polished/brushed /gold/black/other required colors
- --Dimension: 30\*30\*1.5mm, 40\*40\*1.5mm, 50\*50\*1.5mm, 40\*20\*1.5mm, 51\*51\*3.2mm, 25\*25.1.2mm
- --Customer size connectors available (Minimum order quantity: 10 pieces)

### Real product photo in difference finish


- Tube connector in satin brushed




- Tube connector in mirror polished



- Tube connector in black powder coating



- Tube connector in gold electroplated



**Available Dimensions, custom welcome.** 

# 2-way tube connector



For tube dimensions	Model
40×20×1.5(mm)	S400
40×40×1.5(mm)	S401
50×50×1.5(mm)	S501
51×51×3.2(mm)	S511
25×25×1.2(mm)	S251
50×50×3.0(mm)	S511A

3-way tube connector



For tube dimensions	Model	
40×40×1.5(mm)	S402	
51×51×3.2(mm)	S512	<b>→</b>
25×25×1.2(mm)	S252	
50×50×3.0(mm)	S512A	
90/9 537 - 30/20 5 S. SATTINA (1997) \$ 49 40/500 4 \$4		

3-way tube connector



For tube dimensions	Model
30×30×1.5(mm)	S303
40×40×1.5(mm)	S403
50×50×2.0(mm)	S503
51×51×3.2(mm)	S513
25×25×1.2(mm)	S253
50×50×3.0(mm)	S513A

4-way tube connector



For tube dimensions	Model
40×40×1.5(mm)	S404
50×50×2.0(mm)	S504
51×51×3.2(mm)	S514
25×25×1.2(mm)	S254
50×50×3.0(mm)	S514A

4-way tube connector



For tube dimensions	Model
40×40×1.5(mm)	S405
25×25×1.2(mm)	S255
51×51×3.2(mm)	S515

## **Round Type** Stainless Steel Pipe Corner Connector / Pipe Elbow:

## Stainless Steel Round Tube Connector



## **Delivery & Packaging**

- --Delivery: 3-5 days by air. 10-15 days by sea
- --Packing: one piece into one plastic bag, 3 pieces into one box.
- --Regular lead time: 3-5 days if goods are in stock. 15-20 days if goods are not in stock. ( It depents on quantity)



Contact now for more information: Wendy: <a href="mailto:sales04@launch-china.cn">sales04@launch-china.cn</a> Mob/Whatsapp: +8615989339827