
factory price spring loaded stainless steel glass hinge

- 1. material: stainless steel 316
- 2. finish: satin or mirror
- 3. for glass thickess: 8-10mm
- 4. glass to glass hinge: G-G2
- 5. glass to round post hinge: G-R2
- 6. glass t wall hinge: G-W2


G-G2






## **G-R2**

G-W2



Note: the weight of glass gate shoule be within 25KG, and the thickness is 8-10mm.



glass latch show



Please <u>contact us</u> if you have any interest in our products.