
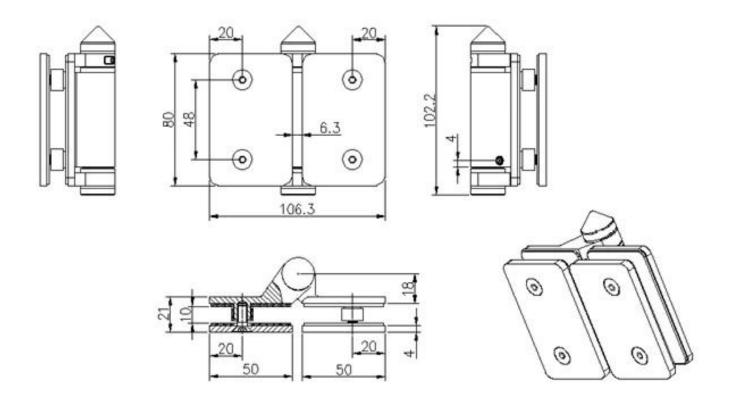
Hinge description: Pool Gate Glass Spring Hinge Model: Glass to Glass Hinge Model No.: G-G2 Pool Gate Hardware Kit includes 1 X Magnetic latch and 2 X Selfclosing hinges ,all screws and free installation tools. Marine grade STAINLESS STEEL 316 made with a fantastic great MIRROR or SATIN polish finish. Suits 8mm/10mm/12mm toughened glass gate Model G-G2 Glass to Glass Pool Gate Hinge 2 of self-closing spring hinge to suit Glass/ Glass application



G-G2

G-G2 Hinge dimension: 1 of glass to glass hinge 80mm WIDTH 1 of glass to glass hinge 106.3mm LENGTH 1 of glass to glass hinge 21mm THIKCNESS Distance between two screws 48mm Distance from screw to hinge edge: 20mm Please refer to below dimension drawing:



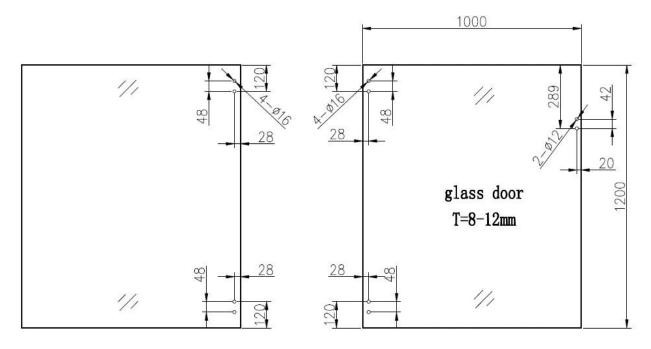
G-G2 Hinge technical information:

Glass to gate gap 18mm, suits 8/10/12mm toughened glass gate, will fit onto 10/12mm fixed glass 1 of glass to glass hinge with 2 SCREWS GAP 42 mm

Pool gate glass panel hole – 20mm in from glass edge, 42mm apart.

Glass to gate gap 18mm, suits 8/10/12mm toughened glass gate

please download here for the technical drawing:

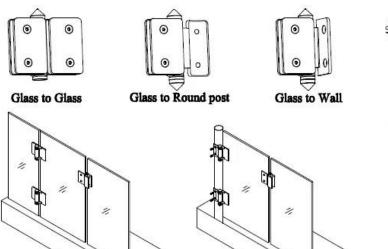


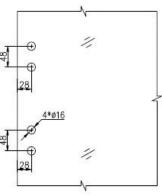


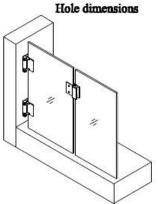
Glass gate hinge series

www.launch-china.cn

- 1. Glass-Glass hinge, Glass to Wall hinge and Glass to Round post hinge are suitable for 1000x1200mm glass gate 8-12mm thick . When you open the glass gate it will close automatically .
- 2. Our glass hinges are made by precision casting with stainless steel 316 material, satin and mirror finish optional.
- 3. Our hinges must be applied on tempered glass .








For Glass Pool Gate Hinge & Installation, Please see below vedio link: https://www.youtube.com/watch?v=DKZlF0cAt1M For Glass Pool gate hinge Packaging, Please below packaging photos:








For Glass Pool gate hinge project, Please below project photos:





For more Glass Pool gate hinge types, Please below photos:

