
Round Top Rail or Slotted Tube for 12mm Frameless Glass Balustrade

- 25.4mm or 42.4mm round
- 316L stainless steel
 Mirror polished or satin brushed or black
 2800mm and 5800mm lengths
 Full set accessories available
 Balustrade compliant

Round type Top Mounted Rail Mini Profile Capping Rail:









Square Type Top Mounted Rail Mini Profile Capping Rail:







Fittings for Frameless Glass Round Top Rail:






Fittings for Frameless Glass Square Top Rail:



Projects Show for Frameless Glass Balustrade Top Rail Capping Rail:





Packing:



FAQ

1. Are you factory?

Yes, we are factory.

2. Do you offer free samples?

Yes, we offer free samples, but customers need to pay express charges.

3. What materials do you have?

We have the material of stainless steel 304, 316, 316L and Duplex 2205.

4. What is your MOQ?

MOQ of order required is 1 pc.

5. What kind of payment do you accept?

We accept the payment of T/T, LC, PayPal, West Union, etc.

6. What is your payment term?

Our payment term is T/T(100% or 30/70) or LC at sight .

7. What is your delivery time?

Our delivery time is from 5days to 30days base on your quantity.

8. Do you offer OEM & ODM service?

Yes we offer OEM&ODM service.

9. Do you offer after-sales service?

Yes, we offer after-sales service. Any complaint for orders will be dealt with in time within 12 hours.

Contact us:

Email: sales03@launch-china.cn

HP/WhatsApp/WeChat: +8613686807796