
stainless steel glass hinge for pool fence gate



Model No.: G-G1 (sheet metal glass to glass hinge)

G-R1 (sheet metal glass to round post hinge)

G-W1 (sheet metal glass to square post/ wall hinge) G-G2 (casting glass to glass hinge)

G-R2 (casting glass to round

post hinge)

G-W2 (casting glass to square post/ wall hinge) finish: satin or mirror polished for glass thickness: 8-12mm

G-G1



G-G 1

G-R1




G-R 1

G-W1



G-G2




G-R2



G-R2

G-W2



G-W 2



Please go to our <u>homepage</u>, and we will help you to find the products you need.or <u>contact us</u> for recommendation.