stainless steel hinge for glass door

1. Model No.: G-G1(sheet metal glass to glass hinge)

2. Model No.: G-R1(sheet metal glass to round post hinge)

3. Model No.: G-W1(sheet metal glass to square post / wall hinge)


4. Model No.: G-G2(casting glass to glass hinge)

5. Model No.: G-R2(casting glass to round post hinge)

6. Model No.: G-W2(casting glass to square post / wall hinge)


Material: stainless steel 316L Finish: mirror or satin polished For glass thickness: 8-10mm








G-R2



G-W 2



If you have any interest in our products, please go to our <u>homepage</u>, and we will help you to find the products you need. or contact us for recommendation.

Email address: sales03@launch-china.cn