
## stainless steel hinge for glass gate




Model No.: G-G1(sheet metal glass to glass ) Model No.: G-R1(sheet metal glass to round post hinge) Model No.: G-W1(sheet metal glass to sqaure post / wall hinge) material: stainless steel 316L finish: mirror or satin polished for glass thickness: 8-10mm






## G-R2



## G-W 2

Model No.: G-G2(casting glass to glass hinge) Model No.: G-R1(casting glass to round post hinge) Model No.: G-W2(casting glass to square post/ wall hinge) material: stainless steel 316 finish: mirror or satin polished for glass gate thickness: 8mm



If you have any interest in our products, please go to our homepage, and we will help you to find the products you need. or contact us for recommendation.

Email address: sales03@launch-china.cn